


Contents lists available at ScienceDirect

Environmental and Sustainability Indicators

journal homepage: www.sciencedirect.com/journal/environmental-and-sustainability-indicators



Gender and livelihood assets: Assessing climate change resilience in Phalombe district – Malawi

Frank B. Musa^{a,*}, Mangani C. Katundu^d, Laura A. Lewis^b, Allister Munthali^c

^a Faculty of Social Science, University of Malawi, Chancellor College, P O BOX 280, Zomba, Malawi

^b Faculty of Humanities, University of Southampton, Southampton SO17 1BJ United Kingdom

^c Centre for Social Research, University of Malawi, Chancellor College, P O BOX 280, Zomba, Malawi

^d Faculty of Human Ecology University of Malawi, Chancellor College, P O BOX 280, Zomba, Malawi

ARTICLE INFO

Keywords: Resilience Gender Erratic rainfall Flood Livelihood asset

ABSTRACT

Access and use of livelihood assets are pertinent to recovery from impacts of climate change for rural households. This study investigated role of livelihood assets to recovery from the impacts of climate change for male and female headed households in Phalombe district in Malawi. Using exploratory sequential mixed methods design, qualitative data was collected using Participant Observation coupled with interviews in two successive phases. Quantitative data was collected using household questionnaire involving 217 households. Results show that erratic rainfall and floods are the main impacts of climate change in the study area. Male headed households have better access to human, financial and natural assets compared to female headed households. There is no significant difference on the recovery period from erratic rainfall for either type of household, but male headed households recover much more quickly from floods than female headed households. Results show that social assets are key to recovery from both erratic rainfall and floods for both male and female headed households. Human assets are important for female headed households. The study shows that enhancing social capital and developing human assets especially for female headed households. The study shows that enhancing social capital and developing human assets especially for female headed households can significantly contribute towards resilience to the impacts of climate change.

1. Introduction

Varying climate change resilience depends on among other factors access to resources across different strata of the society (Asmamaw et al., 2019). Resilience to the impacts of climate change is contingent on among key factors social inequalities, rights and access to resources, underlying poverty, and lack of representation (Tanner et al., 2015). Studies in developing countries have showed that gender inequality significantly influences access to livelihood resources especially in the rural communities of developing countries (Paudel Khatiwada et al., 2018; Ankrah et al., 2020). The skewed distribution of livelihood resources consequently leads to deferential resilience capacities between male and female-headed households (Andrijevic et al., 2020).

Literature has showed that gender inequality on access to resource has persisted for generations (Giuliano, 2017). Gender norms, the gender division of labour and differing levels of access to productive resources, not only make women more vulnerable but also affect women's ability to develop resilience to the impacts of climate change (Ampaire et al., 2019). Studies in poverty, rural livelihood and climate change have revealed that gender related limitations on distribution of resources produces unequal outcomes between male and female-headed households (Manandhar et al., 2018; Cole et al., 2020). Additionally, the IPCC AR6 noted that socioeconomic inequities linked to gender causes low resilience to the impacts of climate change (Schipper et al., 2022) and Wanjala (2021) further reported that women are less resilient to livelihood shocks in Africa because of low access to productive resources.

Malawi ranks in the bottom quintile of countries on the Gender Inequality Index (Nash et al., 2019). The gender inequality situation worsens the ability of female-headed households to weather climate change related shocks compared to their male counterparts. For instance, UN Women in Malawi found that about 56 % of those displaced

https://doi.org/10.1016/j.indic.2024.100347

Received 24 December 2021; Received in revised form 29 August 2023; Accepted 18 January 2024 Available online 24 January 2024

^{*} Corresponding author. E-mail address: frankbmusa@gmail.com (F.B. Musa).

^{2665-9727/© 2024} The Authors. Published by Elsevier Inc. This is an open access article under the CC BY-NC-ND license (http://creativecommons.org/licenses/by-nc-nd/4.0/).

by the 2015 floods and 59 % of those displaced by Cyclone Idai in 2019 were women (UN Women, 2019). Lower capacity to withstand the shocks reveal underlying gender inequalities in accessing livelihood resources. Despite this information, there is not detailed research that has showed how livelihood assets contribute towards recovery from the impacts of dry spells and floods in rural communities in Malawi.

1.1. Background

Malawi, like most developing countries in the Sub-Saharan region, is considered less resilient to the impacts of climate change (Mango et al., 2018; GoM, 2018). Low resilience is in some literature associated with increased unequal distribution and access to resources across different strata of the populations (Papadopoulos et al., 2019). Previous studies have demonstrated that availability of livelihood assets is one while access to the same resources is another. Scholars such as Thomas (2020) concluded that access to resources entails complex social relationships and power structures that enable sidelining of some groups in a society.

Summary statistics in appendix 1 show national level gender disaggregated indicators for livelihood resources organised using Sustainable Livelihood Framework (SLF). In general, statistics show that female-headed households have lower resource base to build resilience than male counterparts. Lovell (2021) noted that Malawi is a highly patriarchal society and gender inequalities are deeply entrenched in many ways evidenced by women's engagement in low-income activities, limited access to resources and assets, higher illiteracy rates, inadequate access to systems and services while widowhood, divorce, and separation are associated with lower social inclusion. Albeit knowledge of existing discrepancies on resource endowment not much has been explored on how these differences contribute to unequal resilience outcomes between male and female headed households in Malawi.

Our study adapted the conceptual framework developed by Aryal et al. (2020) (Fig. 1). The framework depicts how male and female headed households upon being exposed to climate shock use available livelihood assets to adapt. Our framework however demonstrate that differences in resource base between male and female-headed households result into varying adoption of livelihood activities. Male headed-households have more resources thus they will have a variety of livelihood activities to recover or build resilience than female headed-households.

2. Methods

2.1. Study area

Phalombe district has been designated as one of the most vulnerable districts in Malawi and has had episodes of climate change related shocks for the past 3 decades (GoM, 2012). It is also one of the poorest districts in Malawi with 83.2 % of its population considered poor against 51 % national average while 50.6 % of the population is considered ultra-poor compared to the national average of about 25 % (NSO, 2020a). According to Mussa (2017) female headed households are poorer than male headed households in rural areas with per capita consumption of about 17 % lower than that of male headed households.

The study was carried out in Mwango Village within Traditional Authority Jenala in Phalombe district. It is located at (-15.537860 S and 35.692347 E) about 600 m above sea level on the southeastern side of Lake Chilwa (Fig. 2). According to NSO (2018) Traditional Authority Jenala has 20,250 households and Mwango village has about 650 of which about 200 are female headed. The study area experiences sub tropical climate with temperature ranging from 21 °C to 35 °C and average rainfall of about 1626 mm per annum (Nangoma and Nangoma, 2010). Unimodal rainfall starts around November and ends in April (Svesve, 2016). Most district's population depend on rainfed agriculture as the main livelihood activity. They also depend on natural resources such as forests and wetlands for alternative livelihood activities (GoM, 2012). Increased frequency and intensity of the impacts of climate change such as erratic rainfall and floods have been considered as threats to livelihood sustainability in the district (GoM, 2018).

The area is highly populated by the Lomwe tribe who follows matrilineal system of inheritance and Uxorilocality. Land in a matrilineal culture is inherited by women and girl while husbands have user rights to the same (Kishindo, 2010; Berge et al., 2014). Limited control over land negatively affects long-term investment at both household and community for men (Ng'ong'ola, 1986). This socio-cultural nexus was also considered as interesting feature for an investigation on male and female-headed households' access and use livelihood assets to recover from impacts of climate change.

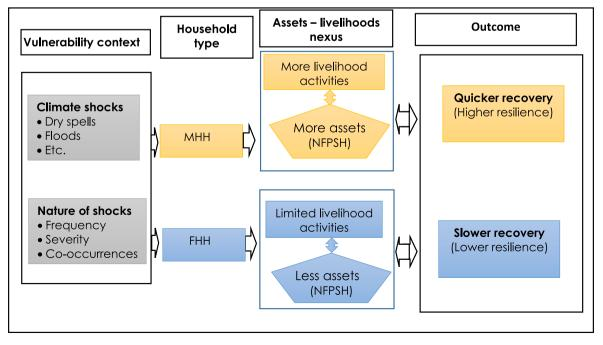


Fig. 1. Conceptual framework for the engendered climate change resilience study.

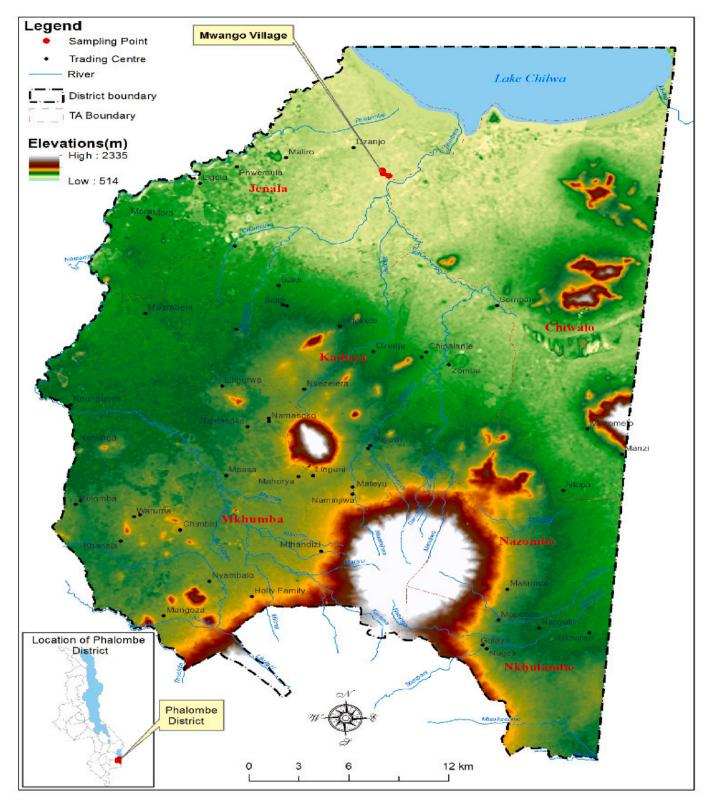


Fig. 2. Map of the study area.

2.2. Study approach

This study adopted the exploratory sequential mixed methods design (Ivankova et al., 2006). Data was collected in three phases. The first and second phases involved Participant Observation, interviews, and Focus Group Discussions (FGDs) while the last phase was for household survey using a semi – structured questionnaire.

The first two phases principally involved in-depth qualitative data collection through observations, interviews, and discussions on livelihood activities and how households reorganize resources to recover from the impacts of climate change. The Lead researcher lived in the study area for an average of 5 weeks in each phase between February and December 2020. In between the phases, data was analysed to identify data gaps to be addressed in the subsequent phase. Qualitative data analysis consequently informed development of a household questionnaire that was administered to household heads or spouses during the last phase of the study.

2.3. Qualitative data collection

One – on – one interviews, and Key Informant Interviews (KII) were conducted (Table 1). Additionally, participatory rural appraisal methodologies were used to facilitate 4 Focus Group Discussions (FGD), disaggregated by gender. Discussions focused on livelihood activities and the role of livelihood assets in recovering from the impacts of climate change *vis-a-vis* floods and erratic rainfall. Ethical clearance for the study was obtained from the Malawi National Commission for Science and Technology reference number NCST/RTT/2/6 and University of Southampton ERGO II 52686.

Semi structured checklists were used to interview locals and Key Informants. Equal numbers for both genders were achieved for one-onone interviews but fewer (3) females were found as key informants compared to (9) for males. Key informants included the agricultural extension agent, representatives of local development structures and the chief. Fewer available female key Informants shows some disparities in representation of women in key decision-making position at local level. Four (4) FGDs, two for each gender were conducted. According to Nelson et al. (2002) response mechanisms and strategies to climate related shocks vary between males and females, therefore, FGDs involving male and female household heads were conducted separately. Each FGD involved between eight to ten participants.

2.4. Quantitative household survey data

Qualitative data analysis informed the design of the household survey questionnaire to capture context specific variables on livelihood assets. Households were sampled randomly, and sample size was calculated using the Cochran formula with a 5 % margin of error (95 % confidence level) and a 50 % sample proportion (Tejada and Punzalan, 2012). The total sample was 217 households of which 140 are male headed while 77 were female headed households. Data was gathered on household socioeconomic characteristics, livelihood assets, livelihood sources, income, and period to recovery from erratic rainfall and floods.

2.5. Choice of variables

The qualitative interviews and observations helped understanding of the local context especially the impacts of climate change and role of various assets used to recover from the shocks. Choice of variables to estimate impact of assets on livelihood depends on a thorough understanding of the research context (Campbell et al., 2001; Uy et al., 2011). A sustainable livelihood framework (SLF) was used to organize variables under the five types of assets (Erenstein et al., 2010; Quandt et al., 2019; Nasrnia and Ashktorab, 2021). The variables were selected using both a literature review and prior analysis of the qualitative data Table 2.

2.6. Analytical approach

Qualitative data were transcribed verbatim and were organised using NVIVO 12th edition for thematic analysis (Jauffret-Roustide and Cailbault, 2018). All the data transcripts were read by two people for verification before coding started. During coding, sub themes were merged,

Table 1

List of study participants.

Interviews	Age range (Years)	Male	Female	Total		
One - on - one interviews	21-44	7	7	14		
Key Informant Interviews (KII)	36-68	9	3	12		
Total		16	10	26		

Table 2

Livelihood assets categories and their respective variables.

Categories	Quantitative variables	Rationale	Source
Physical	Value of productive assets	Assets can be sold to smoothen consumption.	Fang et al. (2014); Pour et al. (2018)
	Value of owned	Livestock can be sold to	Pour et al., 2018
	livestock	smoothen consumption if	
		hit by shock.	
	No. Of Habitable	More houses are	Qualitative
	houses	alternatives if one falls due to floods.	research
Human	Education of	Educated household heads	Soltani et al.
	household head	able to make informed decisions.	(2014)
	Productive people in the household	More labour helps pursue several livelihood	Ellis (2000)
		activities at the same time.	o 11. i
	Sickness during	Thwarts agriculture	Qualitative
	farming season	production – main	research
Coninl	Deletions and	livelihood activity	Owendt et cl
Social	Relations and friends to the	Immediate sources of help when household cannot	Quandt et al., 2019
	household	manage a crisis	2019
	Membership to	Network of people that	Soltani et al.,
	formal/informal	can support a household to	(2014) & Pour
	groups	offsets impacts of a shock	et al., 2018
Financial	Membership to	Access to finances to build	Panman et al.
	savings group	other assets or mitigate impacts of a shock	(2021)
	Whether the	Katapila result into losses	Qualitative
	household got	during rice harvesting	research
	Katapila (Loans)	because of high interest.	
	Income from	Regular income entails the	Pour et al.
	regular source in a	ability to build other	(2018)
	month	assets to offset future shocks	
	Savings by the	Saving can be used to	Panman et al.
	household	manage immediate impacts of shocks	(2021)
Natural	Size of owned	Key productive asset that	Qualitative
	arable land	determines rainfed crop production	research
	Ownership of a plot at the wetland	Irrigation in the wetland is the alternative to rainfed	Quandt et al., 2019
	Distance from	crop failure. High dependence on	Qualitative
	water body to the	residual moisture and low-	research
	garden	cost irrigation	rescaren
	0	technologies require	
		proximity to water source.	
	Involvement in	Fishing is one of the	Qualitative
	fishing	lucrative livelihood	research
		activities that smoothens	
		consumption.	

which were eventually fused into themes (Braun & Clarke, 2012). Charts and drawing from FGDs were analysed by connecting and linking various aspects of livelihood activities and assets identified during discussions.

2.7. Livelihood assets measurement

Quantitative data was organised and analysed using Microsoft Excel. Analysis was done using the method for computing the Human Development Index (UNDP, 1994; Pandey and Jha, 2012; Quandt et al., 2019). This method involves identification of variables under each of the five livelihood assets categories. Maximum and minimum values under each variable are determined and then an index is computed using equation (1) below. Results from this standardization ranges from 0 to 1, where 0 is the least desirable state while 1 is the most desirable state.

$$T_{ij} = rac{\max X_i - X_{ij}}{\max X_i - \min X_i}$$

where.

Xij is the value attained by the jth Household in *i*th variable.

Max Xi is the maximum value in the data series i.

Min Xi is the minimum value in the data series i.

For continuous variables the computation involved calculating as illustrated in formula (1) however for categorical variables no calculation was done because the answers were already yes or one (coded as 1 for yes and 0 for no in the data). For the variable of a loan (*Katapila*) under financial assets, the question was asked in reverse so that 'yes' could denote 'did not get the loan' while 'no' meant did get the loan. This was to ensure that getting a loan is depicted as an undesirable condition and vice versa because needing a loan indicates vulnerability. To compute an index for each livelihood asset category, a composite index was created by an additive method from variables standardized under each category by equation (2). Computation was done for each household and then analysed for male and female headed households.

$$C_i = \sum I_{ij} \tag{2}$$

where.

 C_i is the index from ith livelihood asset.

*I*ij is the index of from the individual variable.

The simple linear regression function was used to estimate contribution of the livelihood assets indices to recovery from impacts of erratic rainfall and floods for male and female headed households. Recovering from floods and erratic rainfall was conceptualized as reverting to pre shock status in terms of food security at household level. Choice of food security status as recovery measure was based on literature which shows that it is a primary goal of most livelihood activities in rural areas of most developing countries (Conceição et al., 2016). The recovery period was therefore determined as number of months from the onset of food scarcity due to the shocks to the time of recovery. Five livelihood asset indices were considered as independent variables (equation (3)).

$$Rec_{(Months)} = \alpha + \beta 1x1 + \beta 2x2 + \beta 3x3 + \beta 4x4 + \beta 5x5$$
(3)

where.

Rec(*Months*) is the number of months to recovery from a shock (floods or erratic rainfall).

 α Is the constant

 β_1 To β_5 are the coefficients.

 x_1 to x_5 are the livelihood asset (Physical, Human, Financial, Social, and Natural)

3. Results

Firstly, results are presented on the impacts of climate change on existing livelihood activities and associated effects. Secondly results on role of livelihood assets are presented and thirdly implications of livelihood assets on recovery from the shocks for male and female headed households.

3.1. Impacts of climate change on livelihood activities

The study area, like most of the rural Sub-Saharan Africa, primarily depends on subsistence farming as a main livelihood activity. It was therefore not surprising that the main impacts of climate change were associated with thwarting rainfed farming and small-scale irrigation. Table 3 below shows local perceptions on the main impacts of climate change on livelihood activities and their resultant effects on households.

Qualitative analysis identified erratic rainfall and floods as the main impacts of climate change in the area. Erratic rainfall occurs in form of late onset of rains; intermittent precipitation during crop growing period

Table 3

(1)

Local perceptions on climate related shocks and their effects on livelihood activities.

Climate related shock	Livelihood activity	Immediate impacts	Long term impacts
Erratic rainfall Floods	 Rainfed farming Winter farming Fishing Rainfed farming Casual labour 	 Low rainfed crop yields Multiplication of pests Low fish catches Loss of crops Loss of infrastructure Loss household assets 	 Food shortage Income shortage Food shortage Income shortage Increased vulnerability

and early cessation of rains before crops mature. Erratic rainfall is one of the key shocks that negatively affect both rainfed and small-scale irrigation farming. Dry spells during rainy season also necessitate multiplication of Fall Army Worms (*Spodoptera frugiperda*) which reduces maize (*Zea mays*) yields. Insufficient rainfall thwart small-scale irrigation farming because of its high dependence on residual moisture from rainy season. Failure of winter farming deepens the food security crisis because of its role as an alternative to the less reliable rainfed farming. Erratic rainfall also foils rice production, which is one of the main income earners from rainfed farming that consequently result into income loss. Low water levels in the lake due to erratic rainfall results into low fish catches. Farming and fishing are main sources of casual labour therefore when they fail opportunities for casual labour are also scarce.

Floods commonly happen at the peak of rainfall period between January and March when main food and cash crops are grown. Floods negatively affect arable rainfed farming by washing away crops especially maize. Floods also destroy houses and carry away vital household assets. Washing away of crops, destruction of houses and loss of vital household assets deepen food and income insecurity as households struggle to recover in the middle of crop production period. Loss of crops due to floods also limit opportunities for casual labour.

3.2. Gender disparities on access to livelihood assets

Available assets determine the choice of livelihood activities that a household is likely to pursue while trying to recover from the impacts of climate change. There are differences in access and use of assets for male and female-headed households (Fig. 3).

The results show similarities and differences in resource endowment for male and female headed households. Independent *t*-test of means between male and female headed households shows statistically significant difference for human, financial and natural assets (Table 4).

3.2.1. Natural assets

Rural households in developing countries highly depend on natural resources for survival and recovery from climate change related shocks (De Silva and Kawasaki, 2018; Brown et al., 2019). Results show a higher natural assets index for male headed households (M = 0.593, SD = 0.158) compared to female headed households (M = 0.488, SD = 0.117) with a significant difference, t (215) = 5.07, p = 0.00). Access to natural assets especially land may be skewed towards females considering the matrilineal traditions that are common in the study area. Almost all key informants indicated that land is inherited through females in the area. If marriage ends by any cause, land is owned by the women. However, high average index for male headed households might have been due to exclusion of women from fishing. During both male and female FGDs it was mentioned that fishing is exclusively for males thus low proportion of female headed households that are involved in the enterprise. This might have been the major contributor towards higher natural asset index for male headed households in the

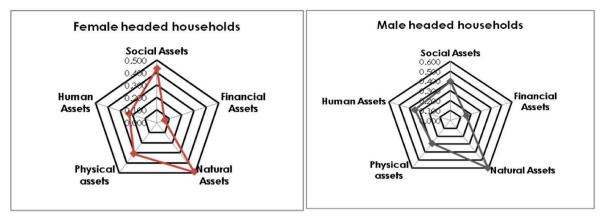


Fig. 3. Spider diagram of livelihood assets for male and female headed households.

Table 4	
Independent t-test of asset indice	s.

Asset categories	Mean male headed	Mean female headed	t	df	Sig.
Natural assets Social assets Financial assets	0.593 (0.158) 0.396 (0.229) 0.156 (0.160)	0.488 (0.117) 0.435 (0.285) 0.062 (0.043)	5.076 -1.081 5.038	215 215 215	0.000*** 0.281 0.000***
Human assets Physical assets	0.346 (0.175) 0.287 (0.166)	0.227 (0.155) 0.307 (0.145)	4.963 -0.906	215 215	0.000*** 0.366

Significance levels \times significant at 10 % ** Significant at 5 % ***Significant at 1 %

area.

3.2.2. Social assets

The social assets comprise of a social network that a household or individual exist in through which information and resources flow. Female headed households have stronger network of friends and relatives within their locality owing to the uxorilocality arrangement that required men to settle in their wives' villages. However, other variables such as membership to social and religious groups might have levelled the social assets gap for the male headed households. Their connections to non-relation in the community might be the crucial social network through which they may depend on in times of climate induced shock. Independent *t*-test shows that there was no significant difference in social assets endowment by male and female headed households. This implies that both male and female headed households have comparable social assets.

3.2.3. Financial assets

Financial assets enable a household to purchase immediate household needs, such as food in case of a shock. Table 4 shows a higher financial assets base for male headed households (M = 0.156, SD = 0.160) compared to female headed household index (m = 0.062, SD = 0.043) with a significant difference, t (215) = 5.03, p = 0.00. Higher financial asset base for male headed household might have been due to higher income earned by males from more lucrative enterprises especially fishing. Although financial assets are considered flexible and easy to use within a short period after a shock, most of the respondents during FGDs said that such assets are rather elusive because they can be used for non-shock recovery expenses such as leisure especially by males.

3.2.4. Human assets

The human asset index is comprised of education background of the household head; incidents of chronic sickness during main production

season (rainfed farming season) as well as the number of productive members of the household (people aged between 15 and 64 years). Analysis shows a significant difference in human assets between male and female headed households. Male headed households had higher human asset (M = 0.346, SD = 0.175) compared to female headed households (M = 0.227, SD = 0.155) depicting t (215) = 4.96, p = 0.00. Most of the respondents during qualitative data collection said human assets are key in times of food shortage because able members engage in casual labour or fishing to source food and income. Therefore, if more people work more income and food are sourced and thus enable the household to quickly recover. It was also observed that relatively more educated people easily find opportunities to source food and income as they can access information and work with organisations in the area as volunteers or part time workers.

3.2.5. Physical assets

Physical assets are also necessary to enable households to recover and withstand the impacts of climate change. The index includes the total value of productive assets; the value of livestock owned by a household and the number of habitable houses owned the household. Independent t – test results showed no significant difference in the physical assets index for male and female headed households. This implies that neither male nor female headed households have superiority in terms of access to physical assets. Village Key Informants indicated that under the dominant uxorilocal post marital settlement, after divorce or separation, the husband is only allowed to leave with assets he brought in marriage. Similarly, in case of death of the husband, his relations are only allowed to inherit assets their relative owned before marrying. The implication is that women eventually inherit almost all the assets that might have been accumulated together with the husband while they were married.

In summary, although literature shows that all the five categories of livelihood assets are vital for recovery from shocks, Eriksson et al. (2018) found that human and social assets are crucial for recovery while Asmamaw et al. (2019) reported that physical, financial, and social assets are critical for recovery from climate change related shocks.

3.3. Gender differences on the contribution of livelihood assets to resilience

In order to understand how five livelihood assets contribute towards recovery from the impacts of shocks, the study inquired about the number of months from the onset of the impacts of floods and erratic rainfall to the time food security is restored. Table 5 shows analysis of the period to recovery in months for male and female headed households.

Results show that the recovery period from the impacts of floods was significantly different between male and female-headed households.

Table 5

Mean comparison of the period (in months) to recovery from erratic rainfall and floods for male and female headed households.

Impact of climate change	Male headed	Female headed	T - Statistic	df	Sig
Erratic rainfall	3.49 (1.958)	3.35 (2.043)	-0.118	214	0.906
Floods	3.23 (1.943)	4.13 (2.572)	-2.906	215	0.004

Figures in parathesis are Standard Deviation (SD).

Male headed households recover from the impacts of floods within 3.23 months while female headed households recover within 4.13 months (p < 0.01). The agricultural Extension Officer for the area indicated that floods are the most difficult shock for female-headed households to recover from because of multiple damage they cause. Eventually it takes relatively longer for female-headed household to recover from floods compared to male-headed households because of differences in amount of resources especially labor to simultaneously restore both infrastructural and crop damage.

3.3.1. Implications of livelihood assets on recovery from erratic rainfall

In order to determine contribution of the five livelihood assets indices to recovery from erratic rainfall, a simple linear regression analysis was used with time (in months) to recovery as the dependent variable while livelihood assets indices as independent variables. Results of the analysis by gender are in Table 6 below.

The regression model results for both male and female headed households show that the model is broadly consistent with the estimated results. The model output shows that livelihood assets indices explain approximately 17 % of the variance of dependent variable for male headed household and 26 % for female headed households. In general, regression output shows that livelihood assets contribute to recovery from the impacts of erratic rainfall. Signs on the coefficients show the direction of the relationship, while magnitude suggests the effects on recovery from the impacts of erratic rainfall.

The results (Table 6) show that there is a negative and significant correlation between natural and social assets to the period of recovery from erratic rainfall while there is a positive and significant correlation with financial assets for male headed households. The results show that a unit increase in natural assets for the male headed households (p < 0.1) can decrease the recovery period by about 1.8 months while a unit increase in social assets can decrease the period of recovery from erratic rainfall by 2.5 months (p < 0.01). Furthermore, a unit increase in financial assets increase the recovery period from erratic rainfall (p < 0.05) by about 2.4 months for male headed households. Most male

Table 6

Regression output for the livelihood assets categories against period of recovery from erratic rainfall disaggregated by gender.

Assets	Male hea	ded house	holds	Female headed households				
categories	Coef.	t	P value	Coef.	t	P value		
Natural assets Social assets Financial assets Human assets Physical assets Constant	al assets -2.510 incial 2.421 ets an assets -1.443 ical assets -1.207		$\begin{array}{ccc} -1.87 & 0.063^{*} \\ -3.72 & 0.000^{***} \\ 2.49 & 0.014^{**} \\ \end{array}$ $\begin{array}{ccc} -1.63 & 0.105 \\ -1.29 & 0.198 \\ 8.27 & 0.000^{***} \end{array}$		-0.93 -4.06 -1.62 -2.23 -1.45 6.57	0.358 0.000*** 0.110 0.029** 0.151 0.000***		
Number of obser	vations = 1	40		Number of observations = 76				
$\begin{array}{l} \text{R-squared} = 0.16 \\ \text{F} (5, 134) = 5.36 \\ \text{Prob} > \text{F} = 0.006 \end{array}$	6	$\begin{array}{l} \text{R-squared} = 0.258 \\ \text{F} \ (5, \ 70) = 4.87 \\ \text{Prob} > \text{F} = 0.000 \end{array}$						

Significance levels \times significant at 10 % ** Significant at 5 % ***Significant at 1 %.

respondents during one-on-one interviews indicated that food shortages due to erratic rainfall are often abated by the proceeds of fishing. During men FGDs, it was learnt that financial resources are open for a range of uses apart from buying food, thus do not guarantee speedy recovery from food shortages due to erratic rainfall.

Analysis shows that there is a negative and significant correlation between social and human assets to the period of recovery from erratic rainfall for female headed households. A unit increase in social assets will decrease recovery by about 3 months (p < 0.01). Similarly, a unit increase in human assets will decrease the period to recovery from the impacts of erratic rainfall (p < 0.05) by 3.1 months. It was agreed during female FGDs that women primarily depend on casual labour in other people's farms to earn income and buy food during lean period. In case of humanitarian assistance from policy actors, female respondents during both one-on-one interviews and FGDs said sharing of food in critical months is what ensures that all survive together. These responses indicate that household assets are critical for recovery at household level, however, social capital becomes vital for survival in most dire situation if some have benefited from humanitarian assistance.

3.3.2. Implications of livelihood assets on recovery from floods

Similarly, the simple linear regression analysis outputs show the contribution of livelihood assets to recovery from floods for male and female headed households (Table 7).

Like results in 3.3.1, the regression model results for both male headed and female headed households show that the model is generally consistent suggesting the estimated results are reliable. The model output shows that livelihood assets explain approximately 11 % of the variance of dependent variable for male headed household and about 25 % for female headed households. In general regression output shows that livelihood asset contributes to recovery from the impacts of floods for both male and female headed households.

Social and human assets depict a significant and negative correlation with the recovery period from floods while physical assets depict a positive and significant relationship for male headed households. The results show that a unit increase in social assets will decrease recovery period by 1.8 months (p < 0.00) similarly, a unit increase in human assets will decrease recovery period from the impacts of floods by 1.6 months (p < 0.1). The results however show that a unit increase in physical assets will increase recovery period by 1.9 months (p < 0.05). It was observed that since males under uxorilocality cannot own assets like infrastructure after the end of marriage their dependance on such assets is largely low and consequently their investment in such assets is equally low.

For female headed households, results show that social and human assets have a significant but negative correlation to the period of

Table 7

Regression output for the livelihood assets categories against period of recovery from floods disaggregated by gender.

Assets	Male hea	ded house	holds	Female headed households				
categories	Coef.	t	P > t	Coef.	t	P > t		
Natural assets Social assets	-1.085 -1.835	-1.07 -2.65	0.286 0.009**	-3.645 -3.803				
Financial assets	-1.835 1.258	-2.65 1.26	0.210	-3.803 0.562	-4.03 0.09	0.000*** 0.927		
Human assets	-1.599	-1.76	0.080*	-4.108	-2.33	0.022**		
Physical assets	1.964	2.05	0.042**	-2.162	-1.17	0.247		
Constant	4.393	5.85	0.000***	9.129	6.34	0.000***		
Number of obser	vations = 1		Number of observations $=$ 77					
$\begin{array}{l} \text{R-squared} = 0.10 \\ \text{F} \ (5, \ 134) = 3.20 \\ \text{Prob} > \text{F} = 0.00 \end{array}$	5	$\begin{array}{l} \text{R-squared} = 0.248 \\ \text{F} \ (5, \ 71) = 4.70 \\ \text{Prob} > \text{F} = 0.000 \end{array}$						

Significance levels \times significant at 10 % ** Significant at 5 % ***Significant at 1 %.

recovery from the impacts of floods. A unit increase in social assets will reduce recovery period from floods by 3.8 months (p < 0.01) while a unit increase in human assets will decrease recovery period by 4.1 months (p < 0.05). This signifies the importance of human and social assets that play a critical role in recovery because female headed households are excluded from fishing thus, they depend on casual labour or social network to survive through period of extreme food shortages.

4. Discussion

4.1. Impacts of climate change on livelihood activities

In general, the study has showed main impacts of climate change that affect livelihood activities in the study area. It has further showed the comparative distribution of livelihood assets and their contribution towards recovery from the impacts of floods and erratic rainfall for male and female-headed households.

4.2. Contribution of macro and micro factors towards access to livelihood assets and resilience

Albeit the paper's focus is on micro level dynamics that influence gender disparities in climate change resilience, we know that macrolevel factors equally contribute to the phenomenon. For instance, Aryal et al. (2021) and Yasin et al. (2021) recognized poor governance, ineffective policy formulation and implementation as macro factors that affects climate change resilience across population strata. In Malawi, Lovell (2021) noted that although there have been efforts to address gander inequalities at policy and programming levels, evidence shows uneven outcomes on resilience between male and female-headed households due to gender-irresponsive budgets, policy incoherence and lack of coordination across sectors and scales. These challenges imply unequal support to increase access to livelihood assets for even resilience outcomes between male and female-headed households.

4.3. Role of livelihood assets on climate change resilience

This study focused on micro level analysis to understand the role of resource distribution towards recovery from floods and erratic rainfall. This study found that ability and speed to recovery from the impacts of floods and erratic rainfall depend on resource endowment that enable households to pursue alternative livelihood activities. (Asmamaw et al., 2019; Gyawali et al., 2020). Male and female-headed households in Phalombe district access different assets differently owing to institutional, socio-cultural, and economic factors.

4.3.1. The impact of human assets on resilience

Human assets play a vital role in sustaining livelihoods especially in rural communities of developing countries (Pour et al., 2018). The results revealed that male-headed households have relatively higher human assets compared to female-headed households. This finding concurred with studies from South Africa and Ghana that found that male-headed households had more human assets than female-headed households (Flatø et al., 2017; Kpoor, 2019). The human asset index is comprised of the education level of the household head, incidents of sickness during the rainfed crop production period and available household labor. The study found that male heads were relatively more educated than female heads. This finding concurs with Graetz et al. (2018) who also found that male-headed households exhibit higher education compared to female headed households in most Africa countries. The study found that female-headed households reported higher proportions of sick people during rain-fed production season. It was reported during Female FGD that most common diseases during rainy season are diarrhea, cholera, and malaria. This finding concurred with the government report which indicated that the study area is often plagued with water and vector borne diseases such as cholera, malaria,

and bilharzia during rainy season (GoM/DSoER, 2012). Respondents attributed higher frequency of sickness in female-headed households' poor sanitation and low participation of female heads in household chores as they are committed to crop management activities in their fields. In terms of sickness during rain-fed production season, Furthermore NSO (2020a) also reported a higher proportion of individuals (10.8 %) who suffered chronic illnesses in female-headed households compared to 7.9 % in male-headed households. Our results agreed with Flatø et al. (2017) who found that male-headed households had more labor than female-headed households. This also concurred with analysis by NSO (2020a) that showed that on average male-headed households have 4.6 people in the household compared to 3.9 for female-headed households.

Our findings show that human assets were vital to recovery from the impacts of erratic rainfall for female headed but not for male-headed households. Despite having lower human assets compared to male-headed households, the study found higher reliance on the meagre human assets because female-headed households highly depend on narrow livelihood options, mostly casual labor thus slight changes in labor causes significant impact on recovery period from erratic rainfall. Kakota et al. (2011) in Malawi found that female-headed households pursued limited livelihood activities because of other responsibilities such as childcare. Considering that male-headed households had more educated and healthier labor, fewer members could earn more income from a range of activities including fishing, which could not be possible for female-headed households where most of the labor relied on narrow livelihood base especially casual labor to earn income.

However, human assets were vital for recovering from floods for both male and female-headed households. This was because floods caused a wide range of damage from washing away crops to destruction of houses as such higher labor endowment hastened recovery for both type of households as more people implied division of labor to attend to both infrastructural restoration and fending for the household. Our findings agreed with Uy et al. (2011) in Philippines who found that human assets significantly contribute towards climate change resilience.

4.3.2. The impact of social assets on resilience

Social assets form a basic network for rural households to draw various resources and recover from a shock (Endris et al., 2018). In our study there was no statistically significant difference in social assets between male and female headed households. Nguyen and Nordman (2018) found that rural households rely on complex social networks largely comprised of family and friends who mobilize support to enable a household to recover from a range of shocks. However, Pour et al. (2018) found weak social assets endowment amongst natural resources dependent communities. According to Cerrato and Cifre (2018), males easily connect with a wider community because of their ease of mobility unlike adult females who often strongly connect with smaller networks within the community. Dependence on such networks is contingent on complex socio-cultural factors that can either impede or enhance resilience.

Social networks are main sources of support in rural communities in times of shocks (Smith et al., 2012; Ntontis et al., 2020). According to Uy et al. (2011) strengthening social networks helps households to diffuse the impacts of climate induced shocks. However, MacGillivray (2018) reported there is a non-monotonic relationship between social capital and disaster resilience. In this study, it was found that both types of the households sought income and food from friend and family to recover from the impacts of dry spells and floods. Our findings suggested that social networks were key assets that locals depend on to recover from the impacts of climate change. Incidents of sharing food between community members during times of crisis have also been previously reported (Kita, 2019; Margolies, 2019). Sustainability of interventions aimed at strengthening rural capacity to recover from the impacts of climate change may require understanding and strengthening of social capital for both male and female-headed households.

4.3.3. The impact of natural assets on resilience

The results of this study revealed that male-headed households had significantly higher natural assets compared to female-headed households. The index comprised of ownership of agricultural land, distance between a plot and water source at the wetland and involvement in fishing. Berge et al. (2014) found that women have higher ownership of land in Phalombe because of uxorilocal post marital arrangement. However, increased incidents of sale of customary land as reported by Kambewa (2005) and Chiwaula et al. (2012) has steadily increased land ownership by males in male headed households. Key Informants in this study further indicated that local leaders offer land under quasi-contractual arrangements which enable both males and females to access land if they can afford it. Proximity to water sources at the wetlands was random as such no specific type of the household had an advantage over the other. However, this enables a household to irrigate crops using low-cost technologies or residual moisture. This study found that fishing is for males and thus female-headed households without a male adult do not rely on fishing as a livelihood activity. Male dominance in fishing was also reported by Chiwaula et al. (2012).

Natural assets are a significant source of livelihood resilience for rural households in developing countries (Uv et al., 2011; Fischer, 2018 Quandt et al., 2019). Our results in this study revealed that natural assets contribute significantly to recovery from the impacts of erratic rainfall for male-headed households, unlike for female-headed households. Apart from proximity to water sources and ownership of land, males have disproportional advantage in fishing that enables them to earn income unlike females from female-headed households. Shortage of food and income are often experienced during fishing season thus males from male-headed households switch to fishing as the main livelihood activity unlike female-headed households who cannot benefit from fish resources. This is possibly the main distinguishing factor that enhance the speedy recovery by male-headed households compared to female-headed households. Interventions to increase the usefulness of natural assets for female-headed households may require investment in irrigation and land productivity interventions to maximize their gains from farming since traditionally they cannot engage in fishing. Alternatively, deliberate interventions can be implemented to increase participation of women in the fish value chain as off takers or processors in order to benefit from the fish resources.

4.3.4. The impact of physical assets on resilience

Physical assets comprise household possessions that are owned as valuables. Physical assets play a vital role in abating the impact of shocks (Hedner et al., 2011). The physical assets index constituted a summation of the value of owned household property; value of livestock owned, and the number of habitable houses owned by the household. This study revealed that male and female-headed households have comparable physical assets. This contradicted findings by Gaddis et al. (2018) who reported that male-headed households are known to own relatively more household assets than female-headed households. However, prevalent uxorilocal post marital arrangements in the study area might have caused female-headed households to equally retain comparable amount household assets in instants of divorce, separation or even death.

This study found that physical assets significantly contribute to a longer period to recovery from floods by male-headed households. It was noted that husbands under uxorilocal arrangement were less committed to asset accumulation and long-term investments at the household level. A study in Nigerian matrilocal society reported that males were less committed to their families and the village in general because of low sense of security on their investments (Ene-Obong et al., 2017). The same was echoed during a Key Informant Interview in this study where the chief cited the low commitment of men to their families and to village development activities. Physical assets are therefore not critical in enabling male-headed households to hasten recovery from floods and erratic rainfall; however, walling materials are vital in enabling

households to withstand the impacts of floods.

4.3.5. The impact of financial assets on resilience

Financial assets are a readily source of capability to offset losses that are experienced due to various shocks (Jezeer et al., 2019). The results from this study showed that male headed households have a significantly higher financial base than female headed households. This finding concurred with Kpoor (2019) who found that male-headed households have relatively higher financial assets than female headed households. Similarly, the results echoed Idris (2018) who also noted that males easily source financial assets because of their ability to pursue a wide range and lucrative livelihood activities unlike their female counterparts who are largely burdened with reproductive and household chores.

Regardless of male-headed households having more financial assets, the results of this study showed that financial assets increased the period of recovery or retarded recovery from the impacts of erratic rainfall for male-headed households. A study in Southeast Nigeria found that expenditure and savings patterns for male heads were often focuses on immediate consumption needs while the rest of the earnings were spent outside their homes (Opata et al., 2020). Barnes et al. (2020) also reported no relationship between financial assets and resilience. However, Sujakhu et al. (2019) reported that financial assets increase resilience to the impacts of climate change. Disparities in the importance of the assets towards resilience might be due to specific socio-economic context in which the financial assets are used.

5. Conclusion

The study investigated impacts of climate change on various livelihood activities and the contribution of livelihood assets towards recovery from erratic rainfall and floods. The study has showed that male and female-headed households have varying access to the livelihood assets, which contribute differently towards main livelihood activities.

The findings have demonstrated that gender influence access to and the utilization of various assets to recover from the impacts of climate change. Male-headed households have better access to human, financial and natural assets that add advantage for them to abate the impacts of erratic rainfall and floods. These differences are due to both macro factors such as gender insensitive resource allocation for resilience interventions and micro factors such as cultural traditions and norms that exacerbate differences in access to livelihood assets and resilience outcomes between male and female headed households. Considering that farming is the principal livelihood activity, female-headed households need interventions to increase productivity of human and natural assets to increase their resilience. In practice, there is a need to increase access to education for women and girls as well as access to health services to strengthen their human assets base. Cognizant that females headed households are less connected to wider financial networks, deliberate interventions can also be directed towards improving women's access to financial resources such as loans. The major difference in natural assets for male and female-headed households might have emerged from the social exclusion of women from fishing. Interventions should therefore be designed to increase women participation in the fish value chain so that they can start to significantly benefit from fisheries resources. Women can be empowered with various fish processing and preservation skills to add value and sale in high value urban markets.

At macro level, studies show that different climate change resilience outcomes between male and female headed households are rooted in unequal resource allocation towards climate change resilience interventions. It can therefore be recommended that deliberate budgetary allocation for policy and programme implementation can promote equity between male and female headed households in terms of access to vital livelihood assets to build climate change resilience.

This paper has shown that social assets are key to recovery from the impacts of erratic rainfall and floods for both male and female-headed households. Interventions to enhance social cohesion should incorporate education through skills development in enterprise management to diversifying livelihood sources. A similar study should be done to explore how matrilineal and patrilineal traditions contribute to access and ownership of livelihood assets. This would generate evidence around the role of the two traditional systems in climate change resilience for male and female-headed households.

"This work was funded through the 'Building REsearch Capacity for sustainable water and food security in drylands of sub-Saharan Africa' (BRECcIA) which is supported by UK Research and Innovation as part of the Global Challenges Research Fund, grant number NE/ P021093/1."

Declaration of competing interest

The authors declare that they have no known competing financial interests or personal relationships that could have appeared to influence the work reported in this paper.

Data availability

This article is part of my PhD requirements so data can only be shared after my dissertation has been accepted and published by the University.

Appendix 1. Key socio-economic and demographic characteristics disaggregated by gender

Appendix 1. Key socio-economic and demographic characteristics disaggregated by gender.

Categories	Quantitative variables	National level		Source
		Male headed households	Female headed household	
Physical	Ownership of assets (Poverty)	18.60 %	25.30 %	Poverty Report 2020. (National Statistical Office, 2020)
-	Ownership of a house	53 % (43 %)	59 % (35 %)	MDHS 2015-16. (National Statistical Office, 2017)
	Value of owned livestock	45.60 %	38.30 %	Fifth IHS Report. (National Statistical Office, 2020a)
Human	Education of household head	6.6 Years	5.6 Years	MDHS 2015-16. (National Statistical Office, 2017)
	Household size	4.6	3.9	Fifth IHS Report. (National Statistical Office, 2020a)
	Incidents of sickness	25	28.6	Fifth IHS Report. (National Statistical Office, 2020a)
Social	Help from relations	9.90 %	17 %	Fifth IHS Report. (National Statistical Office, 2020a)
Financial	Access to loans	18.40 %	16 %	Fifth IHS Report. (National Statistical Office, 2020a)
	Employment	83.30 %	79.60 %	PHC 2018. (National Statistical Office, 2018)
	Savings	6.80 %	3.70 %	Fifth IHS Report. (National Statistical Office, 2020a)
Natural	Size of owned arable land	1.5 Acres	0.9 Acres	Fifth IHS Report. (National Statistical Office, 2020a)
	Land ownership (Individual)	51 % (42 %)	58 % (37 %)	MDHS 2015-16. (National Statistical Office, 2017)
	Farming during dry season	20.20 %	14.30 %	Fifth IHS Report. (National Statistical Office, 2020a)
	Involvement in fishing	No data	No data	_

PHC [Population and Housing Census] MDHS [Malawi Demographic and Health Survey] IHS [Integrated Household Survey]. Notes: Results of the fifth Integrated Household survey showed that main source of loans in Phalombe was village bank (39.3) followed by informal moneylender 35.6 % and thirdly relatives and friends 10.1 %.

Appendix 2. Example of how livelihood indices were computed

	PHYSICAL ASSETS HUMAN ASSETS				SOCIAL ASSETS			FINANCIAL ASSETS				NATURAL ASSETS								
Asset_I ndex	Livstck_I ndex	Housings Index	COMPOSITE PHYSICAL	Edu_Head Index		HH_Labou r Index	COMPOSITE HUMAN	Sup_Index	Group_Index	COMPOSITE SOCIAL	Savings_ Index	Reg_Inco_I ndex	Savings_Gp		COMPOSITE FINANCIAL		Distance_I ndex	Upland_O wnership	Fishing	
0.038		0.000	0.014	0.214		-	0.183	0.000	1.000	0.500	0.000	0.184	0.000	-		1.000		1.000	0.000	
0.030		0.000	0.014	0.143				0.000		0.500	0.000		0.000	1.000		1.000				
0.040		0.500	0.185	0.071				0.000	1.000	0.500	0.000			0.000	0.052	1.000				
0.037	0.014	0.500	0.184	0.143			0.437	0.000	1.000	0.500	0.000		1.000	0.000	0.296	1.000				
0.000		0.000	0.002	0.286			0.484	0.000	0.000	0.000	0.089					1.000				
0.030		0.500	0.177	0.214				0.222		0.611	0.000			0.000	0.250	1.000				
0.007	0.177	0.500	0.228	0.071			0.635	0.000	1.000	0.500	0.000			0.000	0.186	1.000				
0.056		0.000	0.024	0.000			0.389	0.000		0.000	0.000		0.000		0.020	1.000				
0.160		0.000	0.351	0.429				0.000	1.000	0.500	0.000		0.000	1.000		0.000				
0.210		0.500	0.247	0.571				0.111		0.556	0.000					1.000				
0.034		0.000	0.011	1.000				0.222		0.611	0.000					1.000				
0.045	0.010	0.500	0.185	0.000	1.000	0.333	0.444	0.000	1.000	0.500	0.222	0.235	0.000	1.000	0.364	1.000	0.516	1.000	1.000	0.8
0.100	0.000	0.000	0.033	0.429	0.000	0.333	0.254	0.056	1.000	0.528	0.000	0.056	0.000	0.000	0.014	1.000	0.126	1.000	0.000	0.5
0.006	0.015	0.000	0.007	0.071	0.000	0.333	0.135	0.000	1.000	0.500	0.000	0.082	0.000	0.000	0.020	1.000	0.007	1.000	0.000	0.5
0.024	0.000	0.000	0.008	0.571	0.000	0.333	0.302	0.000	1.000	0.500	0.000	0.031	0.000	0.000	0.008	1.000	0.163	1.000	0.000	0.5
0.046	0.870	0.000	0.305	0.000	0.000	0.333	0.111	0.222	0.000	0.111	0.000	0.082	1.000	0.000	0.270	1.000	0.107	1.000	0.000	0.5
0.013	0.001	0.000	0.005	0.357	0.000	0.167	0.175	0.000	1.000	0.500	0.278	0.082	0.000	1.000	0.340	1.000	0.000	1.000	1.000	0.7
0.014	0.000	0.000	0.005	0.571	0.000	0.333	0.302	0.000	1.000	0.500	0.000	0.071	0.000	0.000	0.018	0.000	0.107	1.000	0.000	0.3
0.008	0.000	0.000	0.003	0.429	0.000	0.500	0.310	0.000	0.000	0.000	0.000	0.031	0.000	0.000	0.008	1.000	0.107	1.000	0.000	0.5
0.012	0.000	0.000	0.004	0.214	1.000	0.167	0.460	0.000	1.000	0.500	0.000	0.133	0.000	0.000	0.033	1.000	0.219	1.000	1.000	0.8
0.014	0.001	0.000	0.005	0.000	0.000	0.333	0.111	0.167	1.000	0.583	0.000	0.056	0.000	0.000	0.014	1.000	0.330	1.000	0.000	0.5
0.432	0.002	0.000	0.144	0.429	0.000	0.333	0.254	0.056	1.000	0.528	0.278	0.082	0.000	0.000	0.090	0.000	0.107	1.000	1.000	0.5
0.289	0.001	0.000	0.097	0.357	1.000	0.333	0.563	0.000	1.000	0.500	0.000	0.031	0.000	1.000	0.258	1.000	0.000	1.000	0.000	0.5
0.020	0.000	0.000	0.007	0.857	0.000	0.167	0.341	0.000	1.000	0.500	0.167	0.133	0.000	0.000	0.075	1.000	0.107	1.000	0.000	0.5
0.009	0.016	0.000	0.008	0.000	0.000	0.333	0.111	0.000	1.000	0.500	0.000	0.031	1.000	0.000	0.258	1.000	0.063	1.000	1.000	0.7

F.B. Musa et al.

References

Ampaire, E.L., Acosta, M., Huyer, S., Kigonya, R., Muchunguzi, P., Muna, R., Jassogne, L., 2019. Gender in climate change, agriculture, and natural resource policies: insights from East Africa. Climatic Change. https://doi.org/10.1007/ s10584-019-02447-0.

Andrijevic, M., Crespo Cuaresma, J., Lissner, T., Thomas, A., Schleussner, C.-F., 2020. Overcoming gender inequality for climate resilient development. Nature Communic. 11 (1) https://doi.org/10.1038/s41467-020-19856-w.

Ankrah, D.A., Freeman, C.Y., Afful, A., 2020. Gendered access to productive resources – evidence from small holder farmers in Awutu Senya West District of Ghana. Scientific African 10, e00604. https://doi.org/10.1016/j.sciaf.2020.e00604.

Aryal, J.P., Sapkota, T.B., Rahut, D.B., Krupnik, T.J., Shahrin, S., Jat, M.L., Stirling, C.M., 2020. Major Climate risks and Adaptation Strategies of Smallholder Farmers in Coastal Bangladesh. Environ. Manag. https://doi.org/10.1007/s00267-020-01291-8.

Aryal, J.P., Sapkota, T.B., Rahut, D.B., Marenya, P., Stirling, C.M., 2021. Climate risks and adaptation strategies of farmers in east Africa and South asia. Sci. Rep. 11 (1), 10489.

Asmamaw, M., Mereta, S.T., Ambelu, A., 2019. Exploring households' resilience to climate change-induced shocks using Climate Resilience Index in Dinki watershed, central highlands of Ethiopia. PLoS One 14 (7), e0219393.

Barnes, M.L., Wang, P., Cinner, J.E., Graham, N.A.J., Guerrero, A.M., Jasny, L., et al., 2020. Social determinants of adaptive and transformative responses to climate change. Nature Clim. Change. https://doi.org/10.1038/s41558-020-0871-4.

change. Nature Clim. Change. https://doi.org/10.1038/s41558-020-0871-4.
Berge, E., Kambewa, D., Munthali, A., Wiig, H., 2014. Lineage and land reforms in Malawi: do matrilineal and patrilineal landholding systems represent a problem for land reforms in Malawi? Land Use Pol. 41, 61–69.

Braun, V., Clarke, V., 2012. Thematic Analysis.

Brown, P.R., Afroz, S., Chialue, L., Chiranjeevi, T., El, S., Grünbühel, C.M., et al., 2019. Constraints to the capacity of smallholder farming households to adapt to climate change in South and Southeast Asia. Clim. Dev. 11 (5), 383–400.

Campbell, B., Sayer, J.A., Frost, P., Vermeulen, S., Ruiz Perez, M., Cunningham, A., et al., 2001. Assessing the performance of natural resource systems. Conserv. Ecol. 5 (2), 22. Retrieved from: http://www.consecol.org/vol5/iss2/art22.

Conceição, P., Levine, S., Lipton, M., Warren-Rodríguez, A., 2016. Toward a food secure future: Ensuring food security for sustainable human development in Sub-Saharan Africa. Food Policy 60, 1–9.

Cerrato, J., Cifre, E., 2018. Gender inequality in household chores and work-family conflict. Front. Psychol. 9, 1330.

Chuwaula, L.S., Jamu, D., Chiweza, R., Nagoli, J., 2012. The structure and margins of the Lake Chilwa fisheries in Malawi; a value chain analysis. The world Fish Centre, Penang, Malaysia. *Project Report 2012 - 12. 34pp.*

Cole, S.K., Mullor, E.C., Ma, Y., Sandang, Y., 2020. "Tourism, water, and gender"—an international review of an unexplored nexus. Wiley Interdisc. Rev.: Water 7 (4), e1442. https://doi.org/10.1002/wat2.1442.

De Silva, M.M.G.T., Kawasaki, A., 2018. Socioeconomic vulnerability to disaster risk: a case study of flood and drought impact in a rural Sri Lankan community. Ecol. Econ. 152, 131–140.

Ellis, F., 2000. Rural Livelihoods and Diversification in Developing Countries. Oxford University Press, Oxford.

Endris, G.S., Kibwika, P., Obaa, B.B., Hassan, J.Y., 2018. Does the implementation of social safety net intervention affect indigenous social capital systems for coping with livelihood shocks? Ethnographic evidence of agro-pastoral communities in eastern Ethiopia. In: Financing Sustainable Development in Africa. Palgrave Macmillan, Cham, pp. 269–316.

Ene-Obong, H.N., Onuoha, N.O., Eme, P.E., 2017. Gender roles, family relationships and household food and nutrition security in Ohafia matrilineal society in Nigeria. Matern. Child Nutr. 13, e12506.

Erenstein, O., Hellin, J., Chandna, P., 2010. Poverty mapping based on livelihood assets: ameso-level application in the Indo-Gangetic Plains, India. Appl. Geogr. 30, 112–125. https://doi.org/10.1016/j.apgeog_2009.05.001.

Fang, Y.-P., Fan, J., Shen, M.-Y., Song, M.-Q., 2014. Sensitivity of livelihood strategy to livelihood capital in mountain areas: empirical analysis based on different settlements in the upper reaches of the Minjiang River, China. Ecol. Indicat. 38, 225–235.

Fischer, A.P., 2018. Pathways of adaptation to external stressors in coastal naturalresource-dependent communities: implications for climate change. World Dev. 108, 235–248.

Flatø, M., Muttarak, R., Pelser, A., 2017. Women, weather, and woes: the triangular dynamics of female-headed households, economic vulnerability, and climate variability in South Africa. World Dev. 90, 41–62.

Gaddis, I., Lahoti, R.S., Li, W., 2018. Gender Gaps in Property Ownership in Sub-saharan Africa. World Bank Policy Research Working Paper, p. 8573.

Giuliano, P., 2017. Gender: an Historical Perspective. https://doi.org/10.3386/w23635. Government of Malawi, 2012. Phalombe District State of Environment and Outlook

Report 2012 – 2015. Government of Malawi, 2018. National Resilience Strategy (2018 – 2030) Breaking the Cycle of Food Insecurity in Malawi. Department of Disaster Management affairs. P.O Box 30136 Lilongwe, Malawi.

Graetz, N., Friedman, J., Osgood-Zimmerman, A., Burstein, R., Biehl, M.H., Shields, C., et al., 2018. Mapping local variation in educational attainment across Africa. Nature 555 (7694), 48–53.

Gyawali, S., Tiwari, S.R., Bajracharya, S.B., Skotte, H.N., 2020. Promoting sustainable livelihoods: an approach to postdisaster reconstruction. Sustain. Dev. 28 (4), 626–633. Environmental and Sustainability Indicators 22 (2024) 100347

Hedner, T., Abouzeedan, A., Klofsten, M., 2011. Entrepreneurial Resilience.

Idris, I., 2018. Barriers to Women's Economic Inclusion in Tanzania, K4D Helpdesk Report. Institute of Development Studies, Brighton, UK.

Ivankova, N.V., Creswell, J.W., Stick, S.L., 2006. Using mixed-methods sequential explanatory design: from theory to practice. Field Methods 18 (1), 3–20.

Jauffret-Roustide, M., Cailbault, I., 2018. Drug consumption rooms: comparing times, spaces, and actors in issues of social acceptability in French public debate. Int. J. Drug Pol. 56, 208–217.

Jezeer, R.E., Verweij, P.A., Boot, R.G., Junginger, M., Santos, M.J., 2019. Influence of livelihood assets, experienced shocks and perceived risks on smallholder coffee farming practices in Peru. J. Environ. Manag. 242, 496–506.

Kakota, T., Nyariki, D., Mkwambisi, D., Kogi-Makau, W., 2011. Gender vulnerability to climate variability and household food insecurity. Clim. Dev. 3 (4), 298–309.

Kambewa, D., 2005. Access and monopoly over wetlands in Malawi. International Workshop on African Water Laws: Plural Legislative Frameworks For Rural Water Management In Africa, p. 26. -28 January 2005, Johannesburg, South Africa.

Kishindo, P., 2010. Emerging reality in customary land tenure: the case of kachenga village in balaka district, southern Malawi. African Sociolog. Rev./Revue Africaine de Sociologie 14 (1), 102–111.

Kita, S.M., 2019. Barriers or enablers? Chiefs, elite capture, disasters, and resettlement in rural Malawi. Disasters 43 (1), 135–156.

Kpoor, A., 2019. Assets and livelihoods of male-and female-headed households in Ghana. J. Fam. Issues 40 (18), 2974–2996.

Lovell, E., 2021. Gender Equality, Social Inclusion, and Resilience in Malawi.

MacGillivray, B.H., 2018. Beyond social capital: the norms, belief systems, and agency embedded in social networks shape resilience to climatic and geophysical hazards. Environ. Sci. Pol. 89, 116–125.

Manandhar, M., Hawkes, S., Buse, K., Nosrati, E., Magar, V., 2018. Gender, health and the 2030 agenda for sustainable development. Bulletin of the World Health Organization 96 (9), 644–653. https://doi.org/10.2471/blt.18.211607.

Mango, N., Makate, C., Mapemba, L., Sopo, M., 2018. The role of crop diversification in improving household food security in central Malawi. Agric. Food Secur. 7 (1), 1–10.

Margolies, A.E., 2019. Seeding Change? Improving And Understanding Household Food Security In a Nutrition-Sensitive Agriculture Program In Malawi: A Mixed-Methods Study (Doctoral Dissertation. Johns Hopkins University.

Mussa, R., 2017. Poverty in Malawi: Policy Analysis with Distributional Changes. Nangoma, D., Nangoma, E., 2010. Climate Change and Adaptation Strategies: a Case Study of the Mulanje Mountain Forest Reserve and its Surroundings Malawi.

Nash, K., O'Malley, G., Geoffroy, E., Schell, E., Bvumbwe, A., Denno, D.M., 2019. "Our girls need to see a path to the future"-perspectives on sexual and reproductive health information among adolescent girls, guardians, and initiation counselors in Mulanje district, Malawi. Reprod. Health 16 (1), 1–13.

Nasrnia, F., Ashktorab, N., 2021. Sustainable livelihood framework-based assessment of drought resilience patterns of rural households of Bakhtegan basin, Iran. Ecol. Indicat. 128, 107817. https://doi.org/10.1016/j.ecolind.2021.107817.

National Statistical Office (NSO), 2020. Malawi poverty report. National Statistics Office. Zomba, Malawi.

National Statistical Office (NSO) [Malawi], 2018. The 2018 Malawi population and housing Census report. The Malawi National Statistical Office. Zomba, Malawi. www. nsomalawi.mw.

National Statistical Office (NSO) [Malawi], 2020a. The fifth integrated household survey (IHS5) 2020 report, 2020 The Malawi National Statistical Office. Zomba, Malawi. www.nsomalawi.mw.

National Statistical Office (NSO) [Malawi] and ICF, 2017. Malawi Demographic and Health Survey 2015-16. National Statistics Office. Zomba, Malawi, and Rockville. NSO and ICF, Maryland, USA.

Nelson, V., Meadows, K., Cannon, T., Morton, J., Martin, A., 2002. Uncertain predictions, invisible impacts, and the need to mainstream gender in climate change adaptations. Gend. Dev. 10 (No.2).

Ng'ong'ola, C., 1986. Malawi's agricultural economy and the evolution of legislation on the production and marketing of peasant economic crops. J. South Afr. Stud. 12 (2), 240–262.

Nguyen, C.H., Nordman, C.J., 2018. Household entrepreneurship and social networks: panel data evidence from Vietnam. J. Dev. Stud. 54 (4), 594–618.

Ntontis, E., Drury, J., Amlôt, R., Rubin, G.J., Williams, R., 2020. What lies beyond social capital? The role of social psychology in building community resilience to climate change. Traumatology 26 (3), 253.

Opata, P.I., Ezeibe, A.B., Ume, C.O., 2020. Impact of women's share of income on household expenditure in southeast Nigeria. African J. Agric. Res. Econ. 15 (311–2020-1780), 51–64.

Pandey, R., Jha, S., 2012. Climate vulnerability index-measure of climate change vulnerability to communities: a case of rural Lower Himalaya, India. Mitig. Adapt. Strategies Glob. Change 17 (5), 487–506.

Panman, A., Madison, I., Kimacha, N.N., Falisse, J.B., 2021. Saving up for a rainy day? Savings groups and resilience to flooding in dar es salaam, Tanzania. In: Urban Forum. Springer Netherlands, pp. 1–21.

Papadopoulos, A.G., Fratsea, L.M., Karanikolas, P., Zografakis, S., 2019. Reassembling the rural: socio-economic dynamics, inequalities, and resilience in crisis-stricken rural Greece. Sociol. Rural. 59 (3), 474–493.

Paudel Khatiwada, S., Deng, W., Paudel, B., Khatiwada, J., Zhang, J., Wan, J., 2018. A Gender Analysis of Changing Livelihood Activities in the Rural Areas of Central Nepal. Sustainability 10 (11), 4034. https://doi.org/10.3390/su10114034.

Pour, M.D., Barati, A.A., Azadi, H., Scheffran, J., 2018. Revealing the role of livelihood assets in livelihood strategies: towards enhancing conservation and livelihood development in the Hara Biosphere Reserve, Iran. Ecol. Indicat. 94, 336–347.

Environmental and Sustainability Indicators 22 (2024) 100347

Quandt, A., Neufeldt, H., McCabe, J.T., 2019. Building livelihood resilience: what role does agroforestry play? Clim. Dev. 11 (6), 485–500.

- Schipper, E.L.F., Revi, A., Preston, B.L., Carr, E.R., Eriksen, S.H., Fernandez-Carril, L.R., Glavovic, B.C., Hilmi, N.J.M., Ley, D., Mukerji, R., Muylaert de Araujo, M.S., Perez, R., Rose, S.K., Singh, P.K., 2022. Climate resilient development pathways. In: Pörtner, H.-O., Roberts, D.C., Tignor, M., Poloczanska, E.S., Mintenbeck, K., Alegría, A., Craig, M., Langsdorf, S., Löschke, S., Möller, V., Okem, A., Rama, B. (Eds.), Climate Change 2022: Impacts, Adaptation and Vulnerability. Contribution of Working Group II to the Sixth Assessment Report of the Intergovernmental Panel on Climate Change. Cambridge University Press, Cambridge, UK and New York, NY, USA, pp. 2655–2807. https://doi.org/10.1017/9781009325844.027.
- Smith, J.W., Anderson, D.H., Moore, R.L., 2012. Social capital, place meanings, and perceived resilience to climate change. Rural Sociol. 77 (3), 380–407.
- Soltani, A., Angelsen, A., Eid, T., 2014. Poverty, forest dependence and forest degradation links: evidence from Zagros, Iran. Environ. Dev. Econ. 19, 607–630.
- Sujakhu, Ranjitkar, He, Schmidt-Vogt, Su, Xu, 2019. Assessing the livelihood vulnerability of rural indigenous households to climate changes in Central Nepal, himalaya. Sustainability 11 (10), 2977. https://doi.org/10.3390/su11102977.Svesve, 2016. Malawi Vulnerability Assessment Committee Livelihood Baselines
- National Overview Report. FEWS NET Washington. www.fews.net.

- Tanner, T., Lewis, D., Wrathall, D., Bronen, R., Cradock-Henry, N., Huq, S., et al., 2015. Livelihood resilience in the face of climate change. Nat. Clim. Change 5 (1), 23–26.
- Tejada, J.J., Punzalan, J.R.B., 2012. On the misuse of Slovin's formula. Philipp. Stat. 61 (1), 129–136.
- Thomas, K.A., 2020. The problem with solutions: development failures in Bangladesh and the interests they obscure. Ann. Assoc. Am. Geogr. 110 (5), 1631–1651.
- United Nations Development Program (UNDP), 1994. Human Development Report 1994 Retrieved from. United Nationals Development Programme, New York, USA. http://hdr.undp.org/en/content/human-development-report-1994.
- Uy, N., Takeuchi, Y., Shaw, R., 2011. Local adaptation for livelihood resilience in Albay, Philippines. Environ. Hazards 10 (2), 139–153.
- Wanjala, B.M., 2021. Women, poverty, and empowerment in Africa. In: Yacob-Haliso, O., Falola, T. (Eds.), The Palgrave Handbook of African Women's Studies. Palgrave Macmillan, Cham. https://doi.org/10.1007/978-3-030-28099-4_106.
- Women, U.N., 2019. The Gender and Age Dimensions of Floods and Drought in Malawi. UN Resident Coordinator's Office. Area 40, Plot 7 P.O. Box 30135 Lilongwe 3 Malawi.
- Yasin, H.Q., Breadsell, J., Tahir, M.N., 2021. Climate-water governance: a systematic analysis of the water sector resilience and adaptation to combat climate change in Pakistan. Water Pol. 23 (1), 1–35.